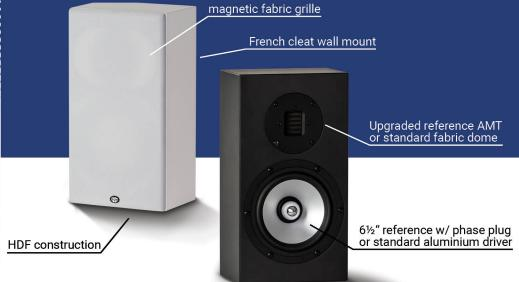
61-SW 61-SW/R

SW series



SIGNATURE 61/2" ON-WALL SPEAKER

THE BEAUTY OF RBH BOOKSHELF SPEAKERS MINUS THE SHELF



You will love the ease and flexibility to mount one of the world's most beautiful sounding 2-way speakers to your wall. Add stereo music or additional surround channels to any room.

RBH on-wall speakers are timbre matched to other RBH Signature in-room, in-wall and on-wall products to create unlimited options for your needs. Available in satin white or black.



61-SW 61-SW/R

The 61W is a perfect match to its bookshelf free-standing partner with the added benefit of the same amazing performance, but conveniently wall-mounted. The 61-SW is the definition of value; low cost and high performance. This speaker is well suited for small rooms or as surrounds for a medium sized room. Of course it is perfectly timbre matched to its SF family partners for total flexibility enabling easy installation of your dream theater and can be located throughout the home for sublime music enjoyment. The 61-SW utilizes a single 61/2-inch aluminum cone woofer and a 1-inch silk dome tweeter. Mounting is easy via a "French cleat" system.

Take it to the next level with the 61-SW/R that includes the infamous RBH AMT tweeter and phase plug woofers which enhance clarity and dispersion.

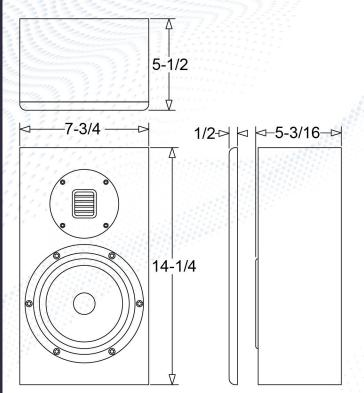
On-Wall-SERIES Signature & Reference

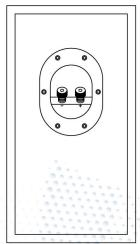
- Available in black or silver, signature standard or signature reference aluminum drivers
- Provides timbre matched options for multi-channel sound across all freestanding, bookshelf, on-wall and in-wall products in the SF, SV or SI-Series
- Cabinet made in USA of High Density Fiberboard (HDF)
- Available in satin white or black



*Limited 10 Year Warranty (with registration) from date of purchase to be free from defects and workmanship. For more information contact your RBH dealer or check our website.

It is RBH Sound policy to continuously incorporate improvements into products; all specifications are subject to change without notice. For the most current information visit us online at https://rbhsound.com. Copyright ©2023 RBH Sound. All Rights Reserved.





Model	61-SW	61-SW/R
SYSTEM TYPE	Signature On-wall Loudpeaker	Signature On-wall Loudpeaker
FREQUENCY RESPONSE	70Hz-20kHz ± 3dB	70Hz-40kHz ± 3dB
SENSITIVITY (2.83V @ 1 Meter)	87dB	87dB
RECOMMENDED POWER	75-150 Watts	75-175 Watts
DRIVE UNITS	(1) Fabric Dome Tweeter, (1) 6.5" cast aluminum basket, aluminum cone woofer (silver or black-anodized)	(1) 1.38" X 1" (35mm x 25mm) AMT tweeter, (1) 6-1/2" (165mm) cast aluminum basket, aluminum cone woofer (silver or black-anodized), with solid aluminum phase plug
TWEETER PROTECTION	Yes, self resetting poly-switch	Yes, self resetting poly-switch
CROSSOVER FREQUENCY	2700Hz	2700Hz
CROSSOVER SLOPE	12dB/Octave	12dB/Octave
IMPEDANCE	8Ω	8Ω
CABINET/ COLOR	HDF construction, Satin Black or White	HDF construction, Satin Black or White
GRILLE	White or Black fabric mag attached	White or Black fabric mag attached
WEIGHT	11.65 lb (5.28 kg)	11.65lb (5.28 kg)
FINISHED DIMENSIONS	7-3/4" W x 14-1/4" H x 5-1/2" D (197mm W x 362mm H x 140mm D)	7-3/4" W x 14-1/4" H x 5-1/2" D (197mm W x 362mm H x 140mm D)
WARRANTY	*10 Year Limited	*10 Year Limited
		The state of the s

Designed, Engineered, Tested and Assembled in USA from American and imported parts

RBH Sound • 382 Marshall Way, Ste A, Layton, Utah • USA • 84041 (801) 543-2200 • https://rbhsound.com