SX-1010P/R POWERED SUBWOOFER



The SX-1010P/R is the result of the successful fusion of dual 10-inch aluminum cone woofers with an integrated 500 Watt RMS power amplifier. The SX-1010P/R boasts overwhelmingly deep and stalwart bass with clarity not typically found in subwoofers capable of such high output levels. With the power fed into dual 10-inch long-throwing woofers this makes the SX-1010P/R one the most powerful and highest performance subwoofer that RBH manufactures.

MATCHING SERIES

BOOKSHELF: SX-661/R, SX-61/R

CENTER CHANNELS: SX-6100C/R, SX-661C/R, SX-441C/R

SURROUND CHANNEL: SX-44/R

TOWERS: SX-T1/R, SX-T2/R, SX-T3/R, SX-8300/R, SX-6300/R

SUBWOOFER: SX-10/R, SX-1010N/R, SX-12/R, SX-1212N/R, SX-1212P/R, SX-88



SPECIFICATIONS

MODEL NAME

SX-1010P/R

SYSTEM TYPE

Powered Subwoofer

SERIES

Signature SX Reference Series

FREQUENCY RESPONSE

 $20Hz-100Hz \pm 3dB$

SENSITIVITY

N/A

RECOMMENDED POWER

500 Watt Amplifier Included

DRIVE UNITS

(2) 10" (254mm) Reference Aluminum Subwoofers

CROSSOVER FREQUENCY

40Hz-150Hz (variable)

CROSS OVER SLOPE

12dB/Octave

IMPEDANCE

N/A

CABINET

Medium Density Fiberboard (MDF) in a Standard Satin Black Oak or Sandalwood, or 30 Different Custom Veneer Finishes

GRILLE

Black Cloth

DIMENSIONS

13" W x 30-1/2" H x 20-3/8" D (330mm W x 775mm H x 518mm D)

WEIGHT

81 Lbs. (36.74 Kg)

WARRANTY

5 Years/1 Year*

* Warranty period: 5 years on the cabinet and woofers, and 1 year on the amplifier. Warranted from date of purchase to be free from defects and workmanship. For more information see your RBH dealer.

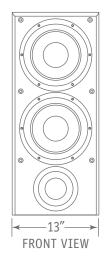



High Performance Home Audio Redefining the Way You Experience Sound™

SX-1010P/R

POWERED SUBWOOFER

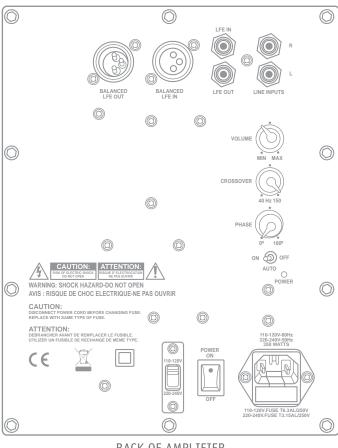
DIMENSIONS







TOP VIEW



BACK OF AMPLIFIER