SX-66 ON-WALL SURROUND SPEAKER



Amazing on-wall surround performance.

The SX-66 delivers scintillating effects reproduction that will make you look around you to see if you're really in the scene. RBH's proprietary in-phase 6½-inch aluminum cone woofers and high quality out-of-phase 1-inch silk dome tweeters provide a bi/di-polar effect that diffuse the sound for best surround effects yet are highly articulate thus providing amazing impact in medium to larger theaters. Easily installed using integrated keyhole brackets.



SPECIFICATIONS

MODEL NAME:

SX-66

SYSTEM TYPE:

On-wall Surround Speaker

SERIES

Signature SX Series

FREQUENCY RESPONSE

 $60Hz-20kHz \pm 3dB$

SENSITIVITY

90dB (2.83 Volts @ 1 Meter)

RECOMMENDED POWER

75-200 Watts

DRIVE UNITS

(2) 6-1/2" (165mm) Aluminum Woofers

(2) 1" (25mm) Silk Dome Tweeters

TWEETER PROTECTION

Yes

CROSSOVER FREQUENCY

3,000 Hz

CROSSOVER

12dB/Octave

IMPEDANCE

4 Ohms

CABINET

Medium Density Fiberboard (MDF) in a Standard Satin Black Oak or Sandalwood, or 30 Different Custom

Veneer Finishes

GRILLE

Black Cloth

DIMENSIONS

16" W x 14" H x 8-1/2" D

(406mm W x 356mm H x 216mm D)

WEIGHT

23 lbs. (10.43 kg)

WARRANTY

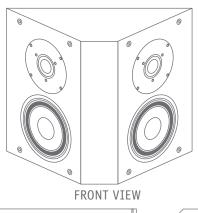
5 Years*

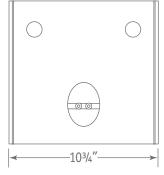


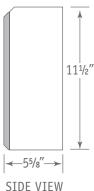
High Performance Home Audio Redefining the Way You Experience Sound™ **SX-66**

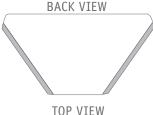
ON-WALL SURROUND SPEAKER

DIMENSIONS









MATCHING SERIES

BOOKSHELF: SX-661, SX-61

CENTER CHANNELS: SX-6100C, SX-661C, SX-661C **TOWERS:** SX-T1, SX-T2, SX-T3, SX-8300, SX-6300

SURROUNDS: SX-44

SUBWOOFER: SX-10, SX-1010N, SX-1010P, SX-12, SX-1212N, SX-1212P, SX-88

Most speakers are also available in Reference version.

^{*}Warranted for 5 (five) years from date of purchase to be free from defects and workmanship. For more information see your RBH dealer.

Specifications are subject to change. For the most current information visit us online at www.rbhsound.com.