



Lean in stature, but not in performance, the TS-10AP round out an MC Series theater system with deep, authoritative bass, adding realism to the home theater experience. The the TS-10AP powers the 10-inch aluminum cone driver with an internal, 200 Watt amplifier loaded with features.





## REDEFINING THE WAY YOU EXPERIENCE SOUND.™

382 Marshall Way, Layton, Utah • USA • 84041 • Toll Free: (800) 543-2205 • Fax: (801) 543-3300 • www.rbhsound.com It is RBH Sound policy to continuously incorporate improvements into products; all specifications are subject to change without notice. Copyright © 2009 RBH Sound. All Rights Reserved.

## S P E C I F I C A T I O N S

MODEL NAME TS-10A

SYSTEM TYPE Powered Subwoofer

SERIES MC Series

**FREQUENCY RESPONSE** 30Hz — 200Hz ± 3dB

SENSITIVITY 87dB (2.83 Volts @ 1 Meter)

AMPLIFIER OUTPUT POWER 100-200 Watts

IMPEDANCE 4 Ohms

**DRIVE UNITS** (1) 10" (254mm) Aluminum Subwoofer

**CROSSOVER FREQUENCY** 40-180 Hz (Variable)

**CABINET** Black Oak Wood Grain

**GRILLE** Black Cloth

DIMENSIONS 14" W x 1434" H x 1734" D (356mm W x 375mm H x 451mm D)

WEIGHT 45 lbs. (20.41 kg)

WARRANTY 5/1 Years\*

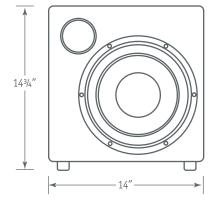
\*Warranted for 5 (five) years from date of purchase to be free from defects and workmanship, 5 (five) years on the cabinet and woofers, and 1 (one) year on the amplifier For more information see your RBH dealer.



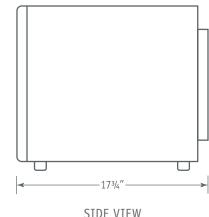
High Performance Home Audio Redefining the Way You Experience Sound™



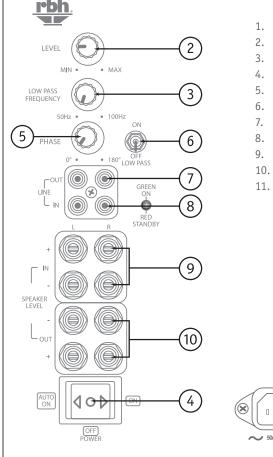
## DIMENSIONS



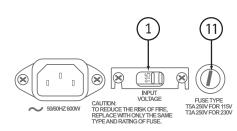
FRONT VTFW



## AMPLIFIER



- . Voltage Selector Switch
- 2. Volume/Level Control
- 3. Crossover Frequency Control
- 4. Auto Signal Tracking
- 5. Phase Control
- 6. Low-pass Switch
- 7. Line Output
- 8. LFE Line Level Input
- 9. High/Speaker Level Input
- 10. High Level/Speaker Output
- 11. Fuse Access



Specifications are subject to change. For the most current information visit us online at www.rbhsound.com.